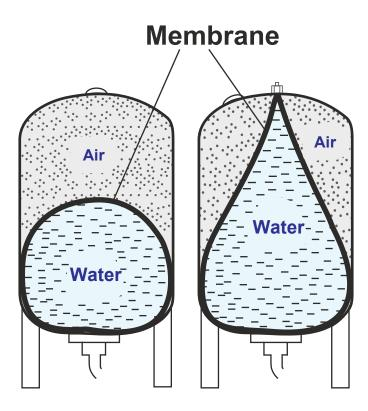





## **Utilities of Closed Expansion Tank**

- In the heating system the water will return closed way with closed expansion vessel but in open expansion tank the water will work with water and air and this makes rust in the system
- Open expansion tank you need so much workship for montage because you need piping to roof and you need izolation for pipes and you will lose so much energy for to do this. But in closed expansion vessel you can montage near to heating system.
- Open expansion tank you will lose water because of steaming but in closed expansion tank you will not lose water because of steaming

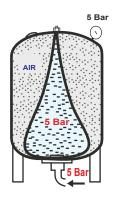


4 Bar

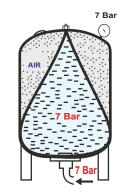




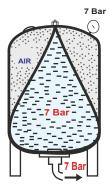
Water is coming from pump



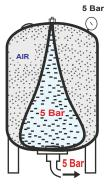
Pump is start to pumping water



Pump is stop to pumping water



Tank is giving water to system



Pump is start to work again