

DRENAG 1400 - 1800 SUBMERSIBLE PUMP FOR USE ON BUILDING SITES



((

GENERAL DATA

Applications

Submersible cast iron pump for use on building sites with thrust ring pipe impeller, designed for draining, lifting or transfer or sandy, muddy or sludgy water, ground water, rain water, fountain water, clean waste water, river or lake water containing solid bodies with maximum dimensions 12 mm.

Constructional features of the pump

Cast iron pump body and motor casing.

High-resistance cast iron thrust ring pipe impeller.

Cast iron suction cover covered with abrasion-proof rubber.

Stainless steel rotor shaft, handle, filter, filter cover and screws.

Inspectable oil seal chamber.

Silicon carbide mechanical seal.

The supply vent of 2" threaded GAS is radial to facilitate assembly on the lifting devices (DSD 2).

Constructional features of the motor

Continuous duty submersible induction motor, in a watertight casing.

Rotor mounted on oversized greased sealed-for-life ball bearings.

Thermal protection in the windings, to be connected to the control panel.

In order to operate, the pumps must be equipped with a control and protection system, supplied separately and not connected to the electropumps.

Supplied with 10 metres of neoprene rubber power cable 6x(4x1,5)+(2x0,5).

Motor protection: IP68

Insulation class: F

Manufactured according to CEI 2-3 standards.

Standard voltage: single-phase 220-240 V/50 Hz

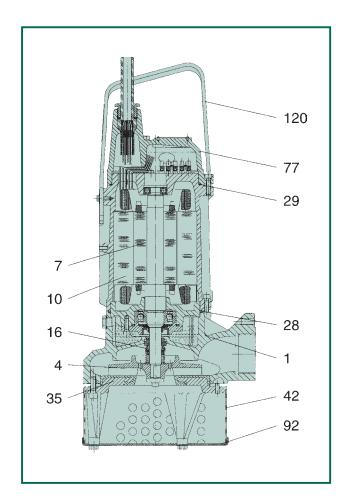
three-phase 400 V/50 Hz



TECHNICAL DATA

N.	PARTS*	MATERIALS
1	PUMP BODY	CAST IRON 200 UNI ISO 185
4	IMPELLER	CAST IRON 200 UNI ISO 185
7	MOTOR SHAFT	STAINLESS STEEL AISI 416 X12CrS13 - UNI 6900/71
10	MOTOR CASING	CAST IRON 200 UNI ISO 185
16	MECHANICAL SEAL	SILICON CARBIDE
28	OR GASKET	VITON
29	OR GASKET	VITON
35	SUCTION COVER	CAST IRON 200 UNI ISO 185
42	SUCTION FILTER	STAINLESS STEEL AISI 304 X5CrNi 1810 - UNI 6900/71
77	PROTECTION COVER	CAST IRON 200 UNI ISO 185
92	FILTER COVER	STAINLESS STEEL AISI 304 X5CrNi 1810 - UNI 6900/71
120	HANDLE	STAINLESS STEEL AISI 304 X5CrNi 1810 - UNI 6900/71





- Operating range: from 6 to 33 m³/h with head up to 19,2 metres for the

single-phase version and 21,5 metres for the three-phase

version.

- Liquid quality requirements: sandy, muddy or sludgy water from building sites, clean

waste water, rain water, ground water, fountain, river or

lake water, always non aggressive

- Liquid temperature range: from 0°C to +55°C

- Free passage of solids through the suction grid: 12 mm

- Maximum immersion depth: 10 metres

- Installation: fixed or portable in a vertical position

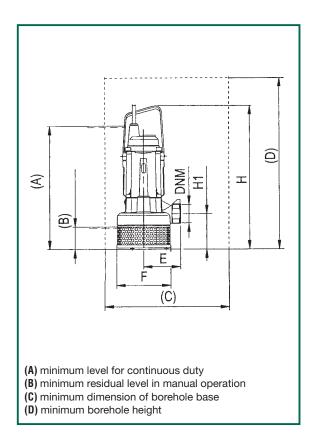
- Special executions on request: other voltages and/or frequencies

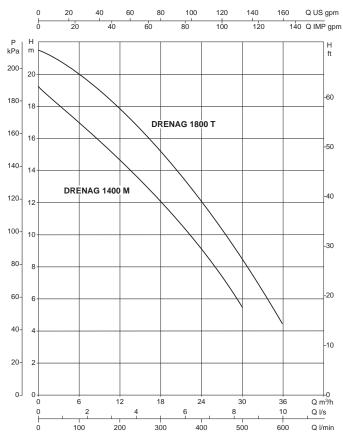


The performance curves are based on the kinematic viscosity values = $1 \text{ mm}^2/\text{s}$ and density equal to 1000 Kg/m^3 . Curve tolerance according to ISO 9906.

Liquid temperature range: from 0°C to +55°

DRENAG 1400 - 1800





MODEL	А	В	С	D	E	FØ	DNM	Н	H1	PACKING DIMENSIONS			VOLUME	WEIGHT
WODEL										L/A	L/B	Н	m ³	Kg
DRENAG 1400 M	500	90	500x500 min	600 min	150	219	2" G	584	144	680	330	380	0,085	43,3
DRENAG 1800 T	500	90	500x500 min	600 min	150	219	2" G	584	144	680	330	380	0,085	44,2

	ELECTRICAL DATA							HYDRAULIC DATA (n ~ 2800 1/min)							
MODEL	VOLTAGE 50 Hz	P1 MAX kW	P NOM kW		In A	CAPACITOR µF Vc		Q m³/h l/min			18 300	24 3 400 50			
DRENAG 1400	1x220-240 V ~	2	1,1	1,5	9,2	40	450	Н	19,2	17	14,6	12,1	9	5,5	-
DRENAG 1800	3x400 V ~	2,3	1,5	2	4,4	-	-	(m)	21,5	20	18	15,2	12	8,5	4,5